

Australian Open and Junior Sprint 2018 (CL)

Individual Start

Official ranking

COMPETITION JURY			TECHNICAL DATA	
TECHNICAL DELEGATE	Walker Andrew	(AUS)	COURSE	modified 1.2 km loop
CHIEF OF RACE	Cunningham Peter	(AUS)	HIGHEST POINT	1757 m
TIMING	Blake Adrian	(AUS)	LOWEST POINT	1726 m
			HEIGHT DIFFERENCE (HD)	31 m
			LENGTH OF LAP	1200 m
			NUMBER OF LAPS	1
			RACE DISTANCE	1.200 km
			HOMOLOGATION	No
LOCATION : Perisher Valley			CATEGORY : Sprint	
WEATHER : Sunny, no wind			TEMPERATURE: SNOW : -3.0°C	
SNOW : Firm			AIR : -3.0°C	
			F = 0	
Records : 46			At Start : 39	
			Did Not Finish : 0	
			Disqualified : 0	
			At Finish : 39	

Rank	Bib	Name	Year	Nation	Category	Time	Gap
------	-----	------	------	--------	----------	------	-----







Men

1	2	Watson Callum	1989		Open - Senior	3:07.26	
2	3	Pollock Mark	1992		Open - Senior	3:10.62	3.36
3	4	de Campo Seve	1998		Open - Senior	3:13.93	6.67
4	1	Bellingham Phillip	1991		Open - Senior	3:16.10	8.84
5	5	Burton Liam	1998		Open - Senior	3:17.68	10.42
6	8	Middlemiss William	2000		U20 - Junior	3:28.71	21.45
7	7	Hoogenraad Tom	1999		U20 - Junior	3:30.97	23.71
8	12	Blackwell Nicholas	1999		U20 - Junior	3:31.60	24.34
9	10	Walker-Broose Bentley	2001		U20 - Junior	3:31.90	24.64
10	17	Whitley Colt	2001		U20 - Junior	3:32.60	25.34
11	13	de Campo Fedele	2001		U20 - Junior	3:33.84	26.58
12	15	Gordon Archie	1999		U20 - Junior	3:34.08	26.82
13	14	Barnett Adam	2000		U20 - Junior	3:40.19	32.93
14	16	Hinckfuss Hugo	2003		U20 - Junior	3:40.71	33.45
15	9	Burke Declan	2001		U20 - Junior	3:45.14	37.88
16	6	Cooper Dominic	1997		Open - Senior	3:47.01	39.75
17	11	Gasche Christoph	1986		Open - Senior	3:50.07	42.81
18	19	Inglis Max	2001		U20 - Junior	3:56.17	48.91
19	18	Manning Patrick	2002		U20 - Junior	4:05.68	58.42

Women

1	31	Moore Chelsea	2000		U20 - Junior	3:42.47	
2	30	Paul Katerina	1996		Open - Senior	3:42.80	0.33
3	38	Morton Darcie	1999		U20 - Junior	3:47.53	5.06
4	35	Jackson Ella	1997		Open - Senior	3:50.29	7.82
5	34	Champion Emily	2001		U20 - Junior	3:53.42	10.95
6	42	Evans Zana	2004		U20 - Junior	4:00.05	17.58
7	32	Appleby Laura	2001		U20 - Junior	4:02.10	19.63
8	33	Slattery Sarah	1988		Open - Senior	4:03.98	21.51
9	41	Oldham Kate	2002		U20 - Junior	4:04.56	22.09
10	37	Cridland Phoebe	2001		U20 - Junior	4:07.98	25.51
11	39	Fordham Rosie	2002		U20 - Junior	4:11.32	28.85
12	46	Price Hannah	2001		U20 - Junior	4:12.33	29.86
13	36	Duffy Maysen	2001		U20 - Junior	4:15.18	32.71
14	48	Bygrave Tuva	2001		U20 - Junior	4:15.47	33.00

Australian Open and Junior Sprint 2018 (CL)
Individual Start
Official ranking

Rank	Bib	Name	Year	Nation	Category	Time	Gap
15	49	Bolin Ingvild	2001	 NOR	U20 - Junior	4:17.70	35.23
16	47	Miskin LuLu	2002	 AUS	U20 - Junior	4:19.80	37.33
17	45	Oldis Brianna	2001	 AUS	U20 - Junior	4:22.28	39.81
18	43	Hinckfuss Chloe	2001	 AUS	U20 - Junior	4:32.87	50.40
19	40	Villafranco Lola	2003	 USA	U20 - Junior	4:42.05	59.58
20	50	Appleby Emily	2005	 USA	U20 - Junior	4:56.60	1:14.13

Not classified

Did Not Start (1)

44	King Amelia	2002	 AUS	U20 - Junior
----	-------------	------	---	--------------

RECAP

Records :	40
Did Not Start :	1
Did Not Finish :	0
Disqualified :	0
Did Not Qualify for 2nd RUN :	
At Finish :	39

Technical Delegate

Chief of Race

Timing